

### Zippie IRIS March 2024

				EIZ5A				
	Date:					SUBMITTING FOR:	☐ Quote	□ Order
	Dealer Acct #:							
	Dealer:					PO#:		
Dealer Contact:						ip To:		
	ealer Address:					ntion:		
_	Dealer City:	Prov: PC:				dress:		
	Dealer Phone:					dress:		
	•	1 5/11 ( )			Ship To		Prov:	PC:
	Confirm Via:	□ Fax □ Email			Ship To Pl		Fax: (	
	Mark For:	_ Tax			ор . о	<u>( )</u>	1 47. (	,
	Maik Fui.							
.,	Option #	Definition	Price		Option #		Definition	Price
Ť	Орион п	2 cm more		RAME	орион п		Donania on	7 7100
		Base Model			Tra	ansit (For use when Transit C	optional frame is selecte	ed)
		Maximum user weight is 225 lbs.			188TO45	Transit Optiona	•	NC
	Ма	ximum weight capacity for Z-Finity footrests is 165 lbs.				Tilt Release C	Options	'
	188WM48	Zippie IRIS Transit Included	\$4,367		188TT8	Foot Release		NC
_	1001111110	Includes True Fit Growth	Ψ1,001			N/A with Vent and	d Battery Tray. vidth, folding frame	
	188WM47	Zippie IRIS Transit Optional	\$4,367			defaults to right si		
		Includes True Fit Growth				□ Left □ Rig	ht (facing from rear)	
	188WM91	Zippie IRIS Folding Transit Included Includes True Fit Growth.	\$4,602		188TT12	Dual Trigger Ca	able Peleace	NC
_	1000010151	N/A with Mono Back or Rocker Cover	Ψ4,002		1001112	Duai Higger Ca	ibic i (cicase	NO
		Zippie IRIS Folding Transit Optional			Pre-Set	Tilt Angle (55° range) (Defai	ult in Bold, N/A w/ reclin	ing back)
	188WM90	Includes True Fit Growth.	\$4,602			-5° to 50°	· · · · · · · · · · · · · · · · · · ·	
		N/A with Mono Back or Rocker Cover			188TA5	N/A with 12.5" S7	FH	NC
					188TA6	0° to 55°		STD
		5 0 1 0 1 0	1		188TA7	+5° to 60°		NC NC
		Frame Struts (Rigid Frames Only)				Pre-Set Tilt Angle (40° ra	nge) (Default in Rold)	
	188GY01	Fixed Struts  Growth thru kits	STD			-5° to 35°	rige) (Derault III Bold)	
		N/A w/ Folding Frame	0.2		188TA8	N/A with 12.5" S7	TFH .	NC
		Width Adjusting System			188TA9	0° to 40°		STD
	188GY02	Built in growth of 2"	\$69		188TA10	+5° to 45°		NC
		N/A w/ Mono Back or Folding						
		Frame Options						
	188FT46	Contracture Seat Frame  N/A w/10" Frame Depth or Folding Frame	NC					
	188FS29	Battery Tray N/A w/ 10" & 11" frame widths, foot wheel	\$608					
		lock or Folding Frame	·					
			2. SIZE	/ SEATIN	G			
	Frame Wid	dth (Personalized set-up on 17" & 18" folding frame thru B				Made to Order		
	188W1	10" - N/A w/ Mono Backrest	NC	_		t seating to wheelchair integrat	ion, utilize universal har	dware.
	188W2	11" - N/A w/ Mono Backrest	NC		188QC01	JAY SureFit	c =:	
	188W3	12"	NC NC		188QC02	JAY AES / Con	figureFit	
	188W4 188W5	13"	NC STD		188QC03	JAY Fit		
	188W6	15"	NC			JAY Cushions (	Optional)	
	188W7	16" - Folding Frame Grows to 18"	NC	To	order any JAY	cushions on-chair, please see	. ,	nion name or part
	188W8	17" - Folding Frame Grows to 18"	NC		•	number must be filled out with d		,
	188W9	18" - No Growth w/ Folding Frame	NC	-		JAY Bundled Cushion		
		Seats			188JC20	Name / Part #		Price List
_	4000707	Seat Pan-Growable	<b>#0.40</b>	-		Width:	Depth:	
	188ST35	Some limits may exist. See Page 9 for matrix of offering	\$243					
	188ST36	Drop Seat Pan	\$243					
	188ST54	Omit Seat Pan	STD					

					2. SIZE / S		NG CC	MT							
								/N 1 .							
				<u> </u>		ne De	•								
					Choose Selec	tions	s from	A OR B)							
	Sel			th Set up By Zippie					Selec	tion B:	Frame D	epth Ran	ge		
		Des	sired Seat D	epth				188SN01		Short Sea	at Frame 1	0"-14"			NC
	10"	□ 11"	□ 12"	□ 13" [	□ 14"			188SN02		Medium \$	Seat Fram	e 12"-16"			NC
	15"	□ 16"	□ 17"	□ 18"				188SN03		Long Sea	at Frame 1	4"-18"			NC
			Back Type	)	485 F.										
	3" 🗆 2	" 🛮 1"		Back Type		В									
	Flush   -	1" 🗆 -2"		1 3" forward (+3") 2 2" forward (+2")	)	R									
				3 1" forward (+1*) 4 Flush 5 1" rearward (-1"		<			Se		B: Fran				
				6 2" rearward (-2"				188FD1			v/ Short Se				NC
	This section	determines fra	me length	TI		from						Footrest Sy	stem		
							┃ □ _	188FD2			v/ Short Se				NC
		Top of 0	Cushion to	Seat Rail		Select	┃	188FD3			v/ Short Se				NC
	2 1/2" or Greater				8	Se	┃	188FD4		-	v/ Med. Se				NC
	Less than 2 1/2" (	(STD)					┃	188FD5		14" rec. v	v/ Med. Se	at Frame			NC
	Below Seat Rail						┛╴	188FD6		_	v/ Med. Se				NC
					2 1/2" B		╻						NC		
					e c		╻	188FD8			v/ Long Se				NC
				19	<b>********</b>			188FD9		18" rec. v	v/ Long Se	eat Frame			NC
					3. CASTERS	S/SE	AT HE	IGHT							
			Caster Whe	el			Ple	ease call custo	omer servi	ce for 13.2	5" on a 12"	RW and 4	" Cas	ter (Rigid	only)
	188CW31	4" Mic	cro Light Up	- N/A with Folding	\$108	•	Re	ar Wheel			CAS	TER SIZE			
	188CW73	4" x 1.	.25" Semi-Pn	eumatic -N/A w/ Folding	g NC			Size	□ 4"	□ 5"	□ 6"	☐ 8"x1"		8"x1.5"	☐ 8"x2
	188CW51	5" Mic	cro Light Up		\$108	-			□ 13.0"	☐ 16.0"	☐ 16.0"	21/2		N/A	21/2
	188CW5	5" Lov	w-Profile Pol	yurethane	STD	-	l ,	40"		☐ 16.5"	☐ 16.5"	N/A		16.5"	N/A
	188CW7	5" x 1	.5" Semi-Pn	eumatic	\$108	-		12"	N/A	☐ 17.0"	☐ 17.0"	☐ 17.0"		17.0"	☐ 17.0"
_	100011/00	011.5			4100	-				☐ 17.5"	N/A	☐ 17.5"		17.5"	
	188CW33	6" Pn	eumatic		\$108					☐ 15.0"	☐ 15.0"				
	188CW34	6" Po	lyurethane		NC	-	l _	40"		☐ 15.5"	☐ 15.5"	N/A		N/A	N/A
	188CW35		.5" Semi-Pn	eumatic	\$108	-		12"	N/A	☐ 16.0"	☐ 16.0"				
						-	Lo	ow Poly		☐ 16.5"	N/A	☐ 16.5"		16.5"	☐ 16.5"
	188CW21	8" Pn	eumatic		\$144			our rony		☐ 13.5"	N/A				
	188CW32	8" Po	lyurethane		NC	-				☐ 14.0"	☐ 14.5"	N/A		N/A	N/A
	188CW39		.5" Semi-Pn	eumatic	\$144	-				☐ 14.5"	☐ 17.0"	☐ 17.5"		17.5"	
		U A I		- Carriago	<b>V</b>	-		16"	N/A	☐ 17.5"	☐ 17.5"	☐ 18.0"		18.0"	☐ 18.0"
	188CW36	8" x 2	" Pneumatic		\$243					☐ 17.3 ☐ 18.0"	☐ 17.3 ☐ 18.0"	☐ 18.5"		18.5"	13.0
		0" v 0	." Pneumatic			-				☐ 18.5"	☐ 18.5"	N/A		19.0"	☐ 19.0"
	188CW37	-	: Pneumatic ess Insert		\$387					☐ 15.5"	☐ 16.0"	N/A N/A		N/A	N/A

20"

22"

24"

N/A

N/A

N/A

N/A with Folding

☐ 16.0"

☐ 16.5"

□ 17.0"

**17.5**"

□ 18.0"

N/A

N/A

□ 18.0"

18.5"

□ 17.5"

☐ 16.5"

□ 17.0"

☐ 16.5"

**17.0**"

□ 17.5"

□ 18.0"

□ 18.0"

□ 18.5"

□ 17.0"

□ 17.5" □

☐ 16.5"

☐ 17.0"

N/A

**17.0**"

□ 17.5"

□ 18.0"

N/A

□ 18.5"

**1**9.0"

18.0"

☐ 16.5"

☐ 17.0"

☐ 16.5"

□ 17.0"

□ 17.5"

**18.0**"

**17.5**"

☐ 18.0"

18.5"

19.0"

☐ 16.5"

□ 17.0"

N/A

**17.0**"

N/A

□ 18.0"

☐ 18.0"

N/A

□ 19.0"

#### 4. REAR WHEELS / SEAT HEIGHT

188HR8

#### One Arm Drive

Only available with 6 spoke Mag wheels. One Arm Drive N/A with folding frame

188AL17	One Arm Drive Avail. w/ 20", 22", 24" Mag Rear Wheels	\$1,362
188OA2	Standard Handrim	NC
188HM1	Right	NC
188HM2	Left	NC
188OA1	Small Handrim	NC
188HM1	Right	NC
188HM2	Left	NC

Axle					
188AX26	One Arm Drive Axle Only avail. w/One Arm Drive Option	STD			
188AX1	Quick Release	NC			
188AX11	Quad Quick Release  N/A with Lite Spokes	\$179			

Rear Wheel Size							
12"-1	12"-16" N/A w/handrims. 12" w/attendant wheel lock N/A w/ +5 - 60° tilt angle.						
	188RW13	12" Mag - N/A with handrims	STD				
	188RW14	16" Mag - N/A with handrims	NC				
	188RW3	20" Mag	NC				
	188RW8	22" Mag	NC				
	188RW1	24" Mag	NC				
	188RW90	20" Lite Spoke	\$315				
	188RW91	22" Lite Spoke	\$315				
	188RW54	24" Lite Spoke	\$315				
	188RW103	20" Mag Wheel 5 Spoke	NC				
	188RW104	22" Mag Wheel 5 Spoke	NC				
	188RW102	24" Mag Wheel 5 Spoke	NC				

Rear Wheel Tire						
188RT1	NC					
188RT2	Pneumatic Airless Insert	\$243				
188RT3	Full Polyurethane N/A w/ 12" & 16" rear wheels	NC				
188RT4	Low Polyurethane Only Available with 12" wheels	NC				

#### Rear Tire & Wheel Matrix

	Rear Wheel				
Tire	5 Spoke Mag	Spoke	Mag Wheel		
Pneumatic	20,22,24	24	12,16,20,22,24		
Pneumatic w/ Airless Insert	20,22,24	24	12,16,20,22,24		
Full Poly	20,22,24	24	20,22,24		
Low Poly	N/A	N/A	12		

12" = mm	16" = mm	20'' = 451mm	22" = 501mm	24'' = 540 mm	

# Handrim 12" and 16" wheels not available with hand rims. See matrix for availability □ 188HR1 Aluminum Anodized NC □ 188HR4 Plastic Coated \$144 □ 188HR7 Omit N/A with wheel/axle credit NC

Projections (Not Available on Plastic Coated)	
Only available with 24" Mag wheels & not available with spoke guards.	

	8 Oblique	\$144

	Rear Wheel				
Handrim	5 Spoke	Spoke Spoke Mag Mag Wheel			
	Mag	<b>Зроке</b>	Wheel		
Aluminum Anodized	20,22,24	24	20,22,24		
Plastic Coat	20,22,24	24	20,22,24		
Projection 8 Oblique	N/A	N/A	24		

Rear Wheel & Handrim Matrix

		5. WHEEL LO
	Wheel Lock	
	Not available with Hub Lock	
188WL34	High Mount Push	NC
188WL36	Foot Lock  N/A w/ One Arm Drive, Folding frame defaults to left side, may limit folded width	\$88.00
188WL10	Omit	NC

			Extension Handle			
ᄂ	4005114	E0064		<b>#70</b>		
ш_	188EH1	E0961	6" Pair	\$72		
	Hub Lock					

\$160

\$160

12" Hub Lock

16" Hub Lock

188LK01

188LK02

		6. FOOTRESTS		n Page 9 for	matrix of Leg Len		
	Hanger Mo	ounted Footrest (Footplates Mount to Hanger T	ubing)			Footrest Hanger Options	
		Type (See Matrix on Page 9 for Lower Leg Length range			188IG2	Neoprene Covers Only available for ext. mount hangers	\$60
	188H140	70° Swing In/Out Front Mount	NC			,	
	188H142	80° Swing In/Out Front Mount	NC	. 🗆	188HL1	Heel Loops  N/A with Z-Finity 10-14 widths	NC
	188H158	90° Swing In/Out Front Mount	NC		188HL5	·	NC
	188H9	70° Heavy Duty Front Mount Lift-Off	NC		188A54	Leg Strap	NC CCC
	188H10	80° Heavy Duty Front Mount Lift-Off	NC NC	. –	188A54	Extra Single Leg Strap	\$60
	188H11	90° Heavy Duty Front Mount Lift-Off	\$334		188A110	Toe Loop  Only avail. w/ adult ang adj. footplates,	\$42
	188H161	Elev.Fnt Mount - N/A 10-11" wide  nsions (may interfere with some seat heights & casters			1004110	N/A with Z-Finity footrest	Ψ42
	188E23	2" - not mounted	\$52		188H32	Omit Hanger	NC
	188E24	4" - not mounted	\$52		188F7	Omit Footplate and Ext. Tube	NC
Ë	TOOLZ4	Footplate	ΨΟΣ	ו ר	10017	Z-Finity Hangers/Footrest System	110
		Kids Angle Adjustable		. L	Maxii	mum weight capacity for Z-Finity footrests is 165 lbs.	
TI 188E9   Tildo 7 inglo 7 kijuotasio   NC				ne interference may exist in certain configurations.			
	188F8	Adult Angle Adj.	\$173		188H162	Z-Finity Hanger	STD
		Available with 10"-18" widths	****		Z-Finity F	ootrest Mount (Must Chose see Illustration on Page	
	188F62	Footboard	\$227		188DI22	Direct Hanger Mt/Fixed Frame - High	NC
-		Available with 10"-16" widths	<u> </u>	. – .	188DI23	Direct Hanger Mt/Fixed Frame - Low	NC
		<del></del>			188DI24	Extension Tube Mount	NC (1)
		Mounted Footrests (Footplates Mount to Ext.		! <u> </u>		Pivot Arm (Must Choose, use matrix on Page 9 for	
_		Type (See Matrix on Page 9 for Lower Leg Length range		. 📙 .	188DI20	Short 2"	NC
	188H145	60° Swing In/Out	NC STD	⋅┌─	188DI21	Long 3 1/4"	NC
Ξ.	188H139 188H141	70° Swing In/Out	STD		0	Z-Finity Footplate	
	188H159	80° Swing In/Out - <i>N/A with 8" Casters</i> Articulating - <i>N/A 10"-13" widths</i>	\$518		Some	interference may exist in certain configurations.	
	188H160	Elevating	\$334		188F320	Multi Angle Adjustable - Pair  N/A with 8"-9" widths	\$243
_	10011100	N/A w/ platform footplates or < 14" width	ΨΟΟΨ	. 🗆	188F321	Angle Adjustable Platform Footboard	\$228
	Extens	ions (See Matrix on Page 9 for Lower Leg Length rang					
	188E1	Short	NC		188F6	Omit Footplate	NC
	188E2	Medium	NC			tension Tube Length (When Choosing Ext. Tube I	
	188E5	Long	NC #00	. 📙	188E62	Hemi Short	NC
┍┖	188E16	High Mount	\$96	,	188E1	Short	NC
		Footplate	1	]	188E2	Medium	NC
	188F1	Composite  N/A In 10", 11" or 12" width	STD		188E5	Long	NC
		Adult Angle Adjustable				JAY FOOT BOXES	
	188F3	Available with 10"-18" widths	\$173	Only	available with Sw	ring Away, Lift-off Hangers ,Adult Angle Adj Footplates	and ALR/ELR.
	188F4	Kids Angle Adjustable  N/A with 17"-18" widths	NC			N/A with 10"-15" frame widths. Full Foot boxes N/A wit hber sizes, Tall Height N/A w/ 14"-15" frame widths and	
	188F5	Aluminum	NC			with Z-Finity.	
ш.	100F3	Available with elevating 14"-18" wide	INC			Single Foot Box	
		Platform Flip-Up - Ang Adj			188JX01	Standard Height - Left	\$262
	188F48	Available on 60° 70° and 80° ext. mount	\$227		188JX02	Tall Height - Left	\$298
		hangers only. N/A w/Folding Frame			188JX03	Standard Height - Right	\$262
					188JX04	Tall Height - Right	\$298
		Hanger Mounts			188JX05	Standard Height - Pair	\$525
	1"	Offset N/A with -5-50° and -5-35° preset tilt angle and			188JX06	Tall Height - Pair	\$555
		possible interference with 80° & 90° hangers			OR	Full Foot Box	
	188MZ02	Standard Hanger Mount	STD		188JX07	Full Foot box Std Height	\$525
	188MZ01	1" Offset Hanger Mount	NC		188JX08	Full Foot box Tall Height	\$595
					188JX09	Full Foot box w/ Divider Std Ht	\$525
		Articulating / Elevating Hanger Cover			188JX10	Full Foot box w/ Divider Tall Ht	\$595
	188DI47	Neoprene Cover	\$320				
_	4000140	Cal Dad Cayer	¢274				

\$374

188DI48

Gel Pad Cover

## 6. FOOTRESTS CONT. (See Appendix for matrix) Contracture Footrest System (CFS)

N/A w/ Neoprene Impact Guards, Kids Angle Adj. Aluminum Footrests, Dual Post Armrest or Folding Frame.

188H26	Contracture Footrest System	\$589
188FP01	CFS - Center Mount	NC
188FP02	CFS - Outside Mount	NC
188E1	SHORT	NC
188EP1	10.5" Extension Height	NC
188EP2	11.0" Extension Height	NC
188EP3	11.5" Extension Height	NC
188EP4	12.0" Extension Height	NC
188EP5	12.5" Extension Height	NC
188EP6	13.0" Extension Height	NC

 r out out, and r out in most or r orang r rame.						
188E2	REGULAR	NC				
188EP5	12.5" Extension Height	NC				
188EP6	13.0" Extension Height	NC				
188EP7	13.5" Extension Height	NC				
188EP8	14.0" Extension Height	NC				
188EP9	14.5" Extension Height	NC				
188EP10	15.0" Extension Height	NC				

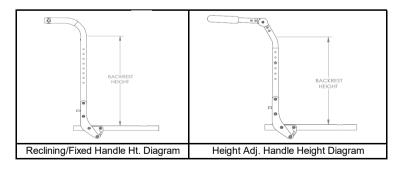
	7. BACKREST / SEATING							
DYNAMIC BACKREST						JAY Ba	acks (Optional)	
		Dynamic Backrest	nic Backrest		Ordering JAY backs on-chair, See the JAY Price List. Requires Part #		art #	
	188BT101	N/A w/ Reclining or Folding Frame.	\$1,535			JAY Bundled Back	rest	
		N/A in some configurations.			188JB01	Backrest Name or	Part #	Price List
						Width:	Height:	

#### STROLLER HANDLE BACK POSTS - BACK RESTS (Choose A, B, C or D)

	A. Fixed Height		
188BP9	Low (19" Ht)	NC	
188BP10	Medium (22" Ht)	NC	
188BP11	Tall (25" Ht)	NC	Α
188BP13	Removable Extension	\$173	
188RG1	Folding Adjustable Rigidizer N/A w/ Mono Back	\$204	

#### OR

	B Height Adjustable				
Rigid Back w/ Angle Adjust Push Handle					
188B170	Std. (16"-22" Height.)	NC			
188PH8	Std. Angle Adj. Push Handle Lgth	NC	В		
188PH9	Long Angle Adj. Push Handle Length	NC	Р		
188B171	Tall (19"-25" Height.)	NC			
188PH8	Std. Angle Adj. Push Handle Lgth	NC			
188PH9	Long Angle Adj. Push Handle Length	NC			



#### OR C. Mono Back System Must select JAY J3 when ordering Mono Back. N/A w/ Folding Frame. Select One 188MO1 Mono Backrest System \$600 Mono Backrest System 188MO2 \$1,867 with Dynamic Backrest AND Select desired Push Handle NC Std. Angle Adj. Push Handle Length 188PH8 188PH9 Long Angle Adj. Push Handle Length NC

#### OR

		D. Reclin	ning Backrest		
Only a	available v	vith 40° Ti	lt Range. N/A w/Folding Fram	е	
188BT21		Reclining	Backrest	\$1,547	
		188B172	Medium (21" Height)	NC	
		188B173	Tall (24" Height)	NC	
188BP64		Height adj	j stroller handles range 19"- 23" " widths w/Dual Trigger tilt	\$204	D
		188PH8	Standard push handle	NC	
		188PH9	Long push handle	NC	

#### 7. BACKREST / SEATING CONT.

#### **Mono Backrest Options ONLY**

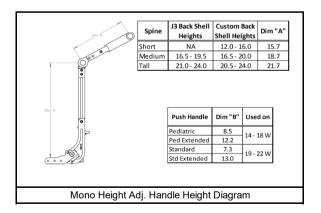
N/A on Folding Frame, Vent/Battery Tray Base(LTV only), Reclining Backrest, Desk Length Arm pads, Canopy and 10"-11" frame widths and depths.

			.,,,,
		JAY J3 Back for Mono Backrest System	
	188JB04	JAY J3 Back Mono	See OF
	188JB05	JAY J3 via JAY Your Way	See OF
JAY	J3 Backrest (	Contour	_
	188JP06	J3 PA Back - 2.2" of Contour Depth	\$909
	188JP08	J3 PL Back - 3" of Contour Depth	\$982
	188JP09	J3 PDL Back - 6" of Contour Depth N/A w/ 12" width	\$1,054
	188JP10	J3 PDC Back - 6" of Contour Depth N/A w/ 12" width	\$1,064
JAY	J3 Backrest I	leight	
	188JR07	UT Standard - 16.5" shell height	NC
	188JR08	UT Medium - 18" shell height N/A w/ 12" width	NC
	188JR09	UT Tall - 19.5" shell height N/A w/ 12" width	NC
	188JR10	SH Standard - 21" shell height N/A w/ 12" width	NC
	188JR11	SH Medium - 22.5" shell height N/A w/ 12" width	NC
	188JR12	SH Tall - 24" shell height N/A w/ 12" width	NC

#### JAY J3 Backrest Width

Some interference may exist w/ armrest when ordering a backrest width greater than 4" wider than the base.

	188JQ06	12" Backrest Width Available w/UT Standard 16.5" shell ht	NC
	188JQ01	14" Backrest Width	NC
	188JQ02	16" Backrest Width	NC
	188JQ03	18" Backrest Width	NC
JAY	J3 Backrest (	Color	
	188GZ01	Black	NC
	188GZ02	Match Frame- Standard Colors	NC
	188GZ03	Match Frame- Personalized Color	\$76



	J <i>A</i>	AY J3 Back for Mono Backrest System Cont.	
Sele		adrest Mount - optional	
	188MH10	Axys Mount & Bracket	\$357
	188MH15	Cobra Flip Back Mount and Bracket	\$654
	188MH16	Onyx Mount and Bracket	\$268
	188MH17	Omit	NC
Sele	ct desired He	adrest Pad - optional	
	188HE65	Plush Head Support Pad 8"	\$268
	188HE66	Plush Head Support Pad 10"	\$268
	188HE78	Plush Head Support Pad 14"	\$268
	188HE87	HeadsUp Lrg: 5.3" Lng Arms	\$357
	188HE88	HeadsUp Med: 4.1" Sht Arms	\$357
	188HE89	HeadsUp Sml: 3.5" Sht Arms	\$357
	188HE83	Adjust-A-Plush Standard	\$277
	188HE82	Adjust-A-Plush Narrow	\$277
Sele	ct desired Lat	teral - optional	
	LAT 4X4 S/A	MOUNTS includes 1" OFFSET - PR	\$783
	188ZV14	LATERAL 4X4 W/ 1" OFFSET-PAIR	\$463
	188ZS07	LATERAL SWING AWAY MOUNT-PAIR	\$320
	LAT 4X5 S/A	MOUNTS includes 1" OFFSET - PR	\$783
	188ZV15	LATERAL 4X5 W/ 1" OFFSET-PAIR	\$463
	188ZS07	LATERAL SWING AWAY MOUNT-PAIR	\$320
	LAT 4X6 S/A	MOUNTS includes 1" OFFSET - PR	\$783
	188ZV16	LATERAL 4X6 W/ 1" OFFSET-PAIR	\$463
	188ZS07	LATERAL SWING AWAY MOUNT-PAIR	\$320
	LAT 6X4 S/A	MOUNTS includes 1" OFFSET - PR	\$783
	188ZV17	LATERAL 6X4 W/ 1" OFFSET-PAIR	\$463
	188ZS07	LATERAL SWING AWAY MOUNT-PAIR	\$320
	LAT 6X5 S/A	MOUNTS includes 1" OFFSET - PR	\$783
	188ZV18	LATERAL 6X5 W/ 1" OFFSET-PAIR	\$463
	188ZS07	LATERAL SWING AWAY MOUNT-PAIR	\$320
	LAT 6X6 S/A	MOUNTS includes 1" OFFSET - PR	\$783
	188ZV19	LATERAL 6X6 W/ 1" OFFSET-PAIR	\$463
	188ZS07	LATERAL SWING AWAY MOUNT-PAIR	\$320

#### 8. ARMRESTS / SIDE GUARDS

#### Armrest - Height Adjustable

Dual Post not available with 0 - 13" deep or with 14 - 15" deep seat pan, Dual Post also not available with contracture Footrest. Some interference may exist in some configurations.

188AA12	T-Post Regular w/Foam	NC
188AA13	T-Post Tall w/Foam	NC
188AA3	Flip-Up	NC
188AA1	Adjustable Locking Flip-Up	\$334
188AA7	Length Adjust. Locking Flip-Up  N/A with Contour Armpad	\$334
188AA62	Dual Post	NC
188AA63	Dual Post Height Adjustable	\$357
188AA43	Dual Post Flip Back	\$166
188AA48	Dual Post Flip Back Height Adj.	\$334
188AA11	Single-Post Height Adj. Std.	\$334
188AA29	Single-Post Height Adj. Low	\$334
188AA154	Height Adj. Cantilever Armrest Avail. w/ Mono Back only. N/A w/ 20", 22" and 24" rear wheels.	\$303

Armpad										
	Contour & Ergo only w/ Single Post Height Adj Foam only Length Adj.									
	1 188AM23 Desk Classic									
	188AM21	NC								
	188AM24		Full Classic	NC						
	188AM22		Full Contour	NC						
	188AM9		Foam Short	NC						
	188AM10		Foam Long	NC						
	188AM27		Ergo armpad	NC						

Armrest Receiver for Single Post Height Adjustable Armrest									
188AR17		Low	NC						
188AR18		Std	NC						

#### JAY Arm Troughs

N/A with Length Adj. Locking Flip Up and Adj Locking Flip Up armrests and Single Post Height Adj Armrests. Full Length Classic Armpads will automatically be selected when choosing only one side Arm Trough.

188JL01	Arm Trough - 14" long - Left	\$181						
188JL04	Arm Trough - 14" long - Right	\$181						
188JL05	L05 Arm Trough - 14" long - Pair							
188JL02	Arm Trough - 18" long - Left	\$181						
188JL06	88JL06 Arm Trough - 18" long - Right							
188JL07	Arm Trough - 18" long - Pair	\$362						
188JL03	Arm Trough - 22" long - Left	\$181						
188JL08	Arm Trough - 22" long - Right	\$181						
188JL09	Arm Trough - 22" long - Pair	\$362						
	JAY Arm Trough - Hardware							
188JN01	Fixed - Each	NC						
188JN03	Fixed - Pair	NC						
188JN02	Swing Away - Rotational - Each	\$286						
188JN04	Swing Away - Rotational - Pair	\$566						

	Side Guard	
No	with height adjustable armrests, T Posts or ever armrests. N/A with Mono Back.	
188SG33	Plastic Std	\$185
188SG29	Plastic Low	\$185

Armrest Matrix for Single Post										
			Classic Pad							
Armrest Size	Transfer Tube Length D	Std   Low     Std   Low     Std   Low     Std   Low     Std   Low   Std   St	U Danas	Pad length L						
			H Range	Pad I Desk  4" "" 10-1/4"  Contour Pad Pad I Desk  "" 10-1/2" "" 11	Full					
Std	9"	Std	10-3/4" to 15-3/4"							
Siu	0	Low	8-3/4" to 13-3/4"	Pad I Desk  10-1/4"  our Pad Pad I Desk  10-1/2"  o Pad Pad I	14"					
Low	5-1//"	Std	9" to 13"	10-1/4	14					
LOW	5-1/4	Low	7-1/4" to 11-1/4"	Pad Desk  10-1/4"  tour Pad Pad Desk  10-1/2"  go Pad Pad						
			Cont	our Pad						
		Receiver	H Range	Pad length L						
			Tritange	Desk	Full					
	1	Std	10" to 15" 8-1/4" to 13-1/4" 10-1/2"							
	2	Low			14-1/4"					
	2	Std	8-1/2" to 12-1/2"	10 1/2	14 1/4					
		Low	6-3/4" to 10-3/4"							
			Ergo Pad							
		Receiver	H Range Pad		l length L					
4	2	Std	10-1/2" to 15-1/2"							
	<b>→</b> D →	Low	8-3/4" to 13-3/4"	11-3/4"						
		Std	9" to 13"	] ''	-3/4					
		Low	7-1/4" to 11-1/4"							

			9. ACCE	SSORIE	S		
	В	ack Pack (Kids Backpack included)		1		Canopy (SunShade)	
		ippie chairs ship with one Kids Backpack at NC		Nee	d 2" back post cleara	ance to mount canopy hardware, may require next he	eight based on
	188A1	Utility Backpack - Black	\$110	sea		ne interference may occur with some headrest config	gurations. N/A
	188A2		\$103			with Mono Back. Must remove for folding.	
	100AZ	Additional Zippie Backpack	φ103		1000100	Carany (Curahada) 408 448 Middh	<b>#400</b>
		O at David			1888A06	Canopy (Sunshade) 10"-14" Width	\$422
ᄂ		Seat Pouch	<b>*</b> 00		1888A07	Canopy (Sunshade) 15"-20" Width	\$422
	188A8	Black	\$82			IAV Antonion Thomasia Commant	
		Missellenseus				JAY Anterior Thoracic Support	
느	400400	Miscellaneous	\$42		188JY01	Style	<b>CO 44</b>
	188A83	Tool Kit	<b>\$4</b> Ζ		188JY02	Classic Dynamic Classic Structure	\$241 \$241
		Positioning Belt (w/clamps)			188JY03	Contour Dynamic	\$241
ᄂ	4004440		\$130	-	188JY04	Contour Structure	\$241
	188A112	1" Dual Pull Side Squeeze Padded			188JY05		
	188A117	Belt 2" Aircraft Buckle	\$137		1883 105	Center Opening with Buckle	\$241
	188A118	Belt 2" Aircraft Buckle Padded	\$201		1001701	Size	NO
	188A814	JAY 2 Pt 1" Push Btn - 4.5" Pad	\$144		188JZ01	Small	NC
	188ZZ25	JAY 2 Pt 1.5" Push Btn - No Pad	\$63		188JZ02	Medium	NC
	188ZZ28	JAY 2 Pt 1.5" Push Btn - 7.5" Pad	\$124		188JZ03	Large	NC NC
	188ZZ27 188ZZ26	JAY 2 Pt 2" Push Btn - No Pad  JAY 2 Pt 2" Push Btn - 9.5" Pad	\$63 \$124		188JZ04	X-Large	NC
ш.	1002220	JATZPIZ PUSITBUT- 9.5 Pau	Ψ124				
	Vert	ical Mount Vent Tray-Back cane Mount					
	10.1	Dovetail Vertical Frame Mounted Hardware for				JAY Padded Trunk Strap	
	188LF12	LTV Vent (limit 15lbs) includes 1 Utility Hook.	\$514	<u> </u>	188JA01	Padded Trunk Strap - Small	\$241
		- Must remove for folding.  Dovetail Vertical Frame Mt Hardware for		-		·	
	188LF13	Trilogy Vent (limit 15lbs) includes 1 Utility	\$514		188JA02	Padded Trunk Strap - Medium	\$241
		Hook - Must remove for folding.			188JA03	Padded Trunk Strap - Large	\$241
	188LF7	Utility Hook	\$30		188JA04	Padded Trunk Strap - XL	\$241
		Upper Extremity Support Tray				Spoke Guard	
Whe		full armrest or desk armrest pads, add 1" to seat width	n to determine		Not availab	ele with 12" & 16" rear wheels & Projections Handrims	s
	best tray siz	e. N/A with JAY Arm Trough. Must remove for folding.			188A23	Black	\$155
	188A29	X-Sm (Suggested 10"-12" Width)	\$375		188A303	Clear Zippie	\$155
	188A30	Sm (Suggested 13"-14" Width)	\$375	-			
	188A31	Med (Suggested 15"-17" Width)	\$375			Anti-Tip	
	188A32	Lrg (Suggested 18"-20" Width)	\$375		188AT1	Rear Anti-Tip	\$119
	·		10. FRAI	ME COLO	ıR		
		Standard Colors				Standard Matte Colors	
_	188C140	Aztec Gold	NC		188C116	Matte Black	NC
	188C2	Black - N/A as base with Zebra	NC		188C151	Matte Black Cherry	NC
	188C141	Black Cherry	NC		188C152	Matte Purple	NC
	188C10	Black Opal	NC		188C150	Matte Electric Blue	NC
	188C38	Blue Opal	NC		188C149	Matte Evergreen	NC
	188C36	Candy Blue	NC		.555110	a = 10.910011	
		January 2.20	NC			Personalized Colors	
	188C14	Candy Purple			188C43	Mossy Oak Camouflage	\$363
	188C14 188C35	Candy Purple Candy Red	NC				
	188C35	Candy Red	NC NC			, ,	
	188C35 188C142	Candy Red Electric Blue	NC		188C42	Stars and Stripes	\$363
	188C35 188C142 188C143	Candy Red Electric Blue Evergreen	NC NC		188C42	Stars and Stripes Zebra	\$363
	188C35 188C142 188C143 188C126	Candy Red Electric Blue Evergreen Glow	NC NC	-		Stars and Stripes	
	188C35 188C142 188C143 188C126 188C144	Candy Red Electric Blue Evergreen Glow Green Apple	NC NC NC		188C42	Stars and Stripes  Zebra Choose base color from Standard colors:	\$363
	188C35 188C142 188C143 188C126 188C144 188C147	Candy Red Electric Blue Evergreen Glow Green Apple Hot Sparkle Pink	NC NC NC NC		188C42	Stars and Stripes  Zebra Choose base color from Standard colors:	\$363
	188C35 188C142 188C143 188C126 188C144 188C147 188C148	Candy Red Electric Blue Evergreen Glow Green Apple Hot Sparkle Pink Mauve Pink	NC NC NC NC NC		188C42	Stars and Stripes  Zebra Choose base color from Standard colors:	\$363
	188C35 188C142 188C143 188C126 188C144 188C147 188C148 188C103	Candy Red Electric Blue Evergreen Glow Green Apple Hot Sparkle Pink Mauve Pink Rootbeer	NC NC NC NC NC NC NC NC		188C42	Stars and Stripes  Zebra Choose base color from Standard colors:	\$363
	188C35 188C142 188C143 188C126 188C144 188C147 188C148 188C103 188C114	Candy Red Electric Blue Evergreen Glow Green Apple Hot Sparkle Pink Mauve Pink Rootbeer Sparkle Silver	NC		188C42	Stars and Stripes  Zebra Choose base color from Standard colors:	\$363
	188C35 188C142 188C143 188C126 188C144 188C147 188C148 188C103	Candy Red Electric Blue Evergreen Glow Green Apple Hot Sparkle Pink Mauve Pink Rootbeer	NC NC NC NC NC NC NC NC		188C42	Stars and Stripes  Zebra Choose base color from Standard colors:	\$363

#### **APPENDIX**

#### Z-Finity Matrix

#### Growing Seat Pan Matrix - Rigid and Folding Frame Options



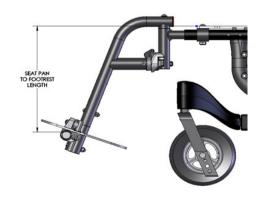


Direct Hanger Mounted										
Footrest	Hanger									
Adaptor	Mounting	Min	Max							
Adaptor	Position									
	High	-0.9"	3 4"							
Short	Mount	-0.5	3.4							
Short	Low	2 6"	6.7"							
	Mount	2.0	0.7							
	High	-2.1"	4.6"							
Long	Mount	-2.1	4.0							
Lulig	Low	1.3"	7.9"							
	Mount	1.3	1.9							

Extension Tube Mounted										
Max										
12.4"										
13.4"										
15.4"										
17.4"										
13.6"										
14.6"										
16.6"										
18.6"										
1 1 1										

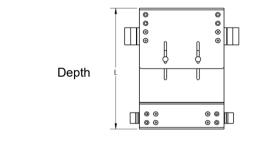
#### Lower Leg Length Matrix

		Seat Pan to T	op of Footrest	M:- M:		
Hanger	Extension	Min	Max	Min Allowable FSH		
	No Ext.	3 1/2"	9"	11 1/2"		
70° Front Mount	2"	3 1/2"	11 1/2"	13 1/2"		
	4"	3 1/2"	13 1/2"	15 1/2"		
	No Ext.	3 1/2"	9 1/2"	11 1/2"		
80° Front Mount	2"	3 1/2"	12"	14"		
	4"	3 1/2"	14"	16"		
90° Front Mount	No Ext.	3"	9"	11 1/2"		
ELR Front Mount	No Ext.	3"	7"	10 1/2"		
	Short	9"	12 1/2"	12 1/2"		
60° Swing In/Out	Medium	9"	14 1/2"	12 1/2"		
	Long	11 1/2"	16"	14 1/2"		
	Short	10 1/2"	15 1/2"	12 1/2"		
70° Swing In/Out	Medium	10 1/2"	17 1/2"	13"		
	Long	13 1/2"	19"	15"		
	Short	11"	14 1/2"	13"		
80° Swing In/Out	Medium	11"	16 1/2"	13"		
	Long	13"	18"	15"		
	Short	14"	17 1/2"	12 1/2"		
ALR	Medium	15"	19 1/2"	13 1/2"		
	Long	16 1/2"	19"	14 1/2"		
	Short	13"	17"	12 1/2"		
ELR Ext Mount	Medium	13"	18 1/2"	13 1/2"		
	Long	14 1/2"	20"	14 1/2"		



Rigid Frame - Frame Depth Growth Range Matrix											
Seat Pan Size	Dim A Range			0	0		<b>*</b>				
10" - 16"	11-1/4" - 15-1/4"			0	0						
14" - 18"	15" - 19"		,	o ⊚	°	$\Box$					
			000	0	0	000	DIM A				
		<u> </u>		•	0						
			000			000	<b>V</b>				

Folding Frame - Frame Depth Growth Range Matrix													
Seat Depth	Seat Depth										L Range		
Pan Size	10"	11"	12"	13"	14"	15"	16"	17"	18"	19"	20"	Min	Max
Short	X	X	X	X	х							10"	14"
Medium					х	X						11.75"	16.25"
Long							X	X				13.75"	18.25"
X-Long									х	х	х	15.75"	20.25"



#### Additional Options Through Built-4-Me

To inquire about any unique personalization for Zippie products, contact: Phone: (800) 263-3390, Email cscanada@sunmed.com



#### **Commonly Requested Options Include:**

- ✓ Reverse Configuration
- ✓ Angle Adjustable Handle for Reclining Backrest
- ✓ Dual Mount Wheel Locks Attendant Foot Lock
- ✓ Dynamic Back on Frame Depth up to 20"
- ✓ O2 Holder with Transit
- ✓ IV Pole with Transit
- ✓ Solid Seat w/ Quick Release Hardware for folding frame

